CAPITAL MANAGEMENT, INC. NILKANTH REDEVELOPMENT CONCEPT PROPOSAL 8/22/2022



Sills Cummis & Gross P.C.





APACHE ASL TRAILS • TEMPE, AZ Housing for Deaf & Hard of Hearing



TANNERY FALLS • SHEBOYGAN FALLS, WI Market Rate



PORTERS • RACINE, WI Future Development Spring 2023



PASADENA • WAUWATOSA, WI Market Rate



- financial value.
- properties.







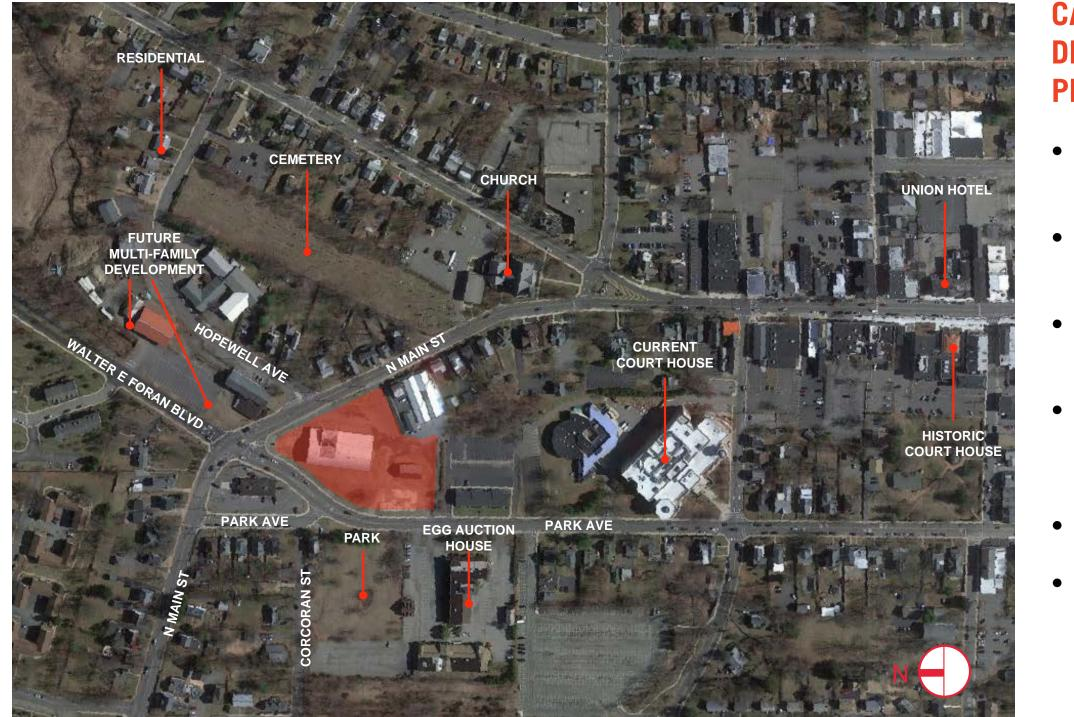
WHO IS CARDINAL CAPITAL **MANAGEMENT, INC.**

• National housing developer based in Milwaukee, Wisconsin, delivering social and

• CEO, Erich Schwenker, born and raised in Montgomery Township, NJ.

• The Company constructs and operates its

• Cardinal has preserved / constructed 10,000 housing units over the last 20 years, including market rate, affordable, and special needs housing of all kinds.





- **Depot Building**



AERIAL VIEW OF SITE STUDIO 1200 ARCHITECTURE + DESIGN



CARDINAL ACTIVITIES SUPPORTING DEVELOPMENT OF THE NILKANTH

• Secured contract with Nilkanth to purchase 42 North Main Street

• Retained NJ engineering firm to complete environmental assessment of the property

 Worked with seller to resolve two Conrail easements on the property


 Assembled team of NJ professional engineers, architects, attorneys and others to work with the Borough on a concept plan

• Funded escrow account with the Borough

• Funded analysis of the condition of the













EXISTING SITE PHOTOS STUDIO 1200 ARCHITECTURE + DESIGN

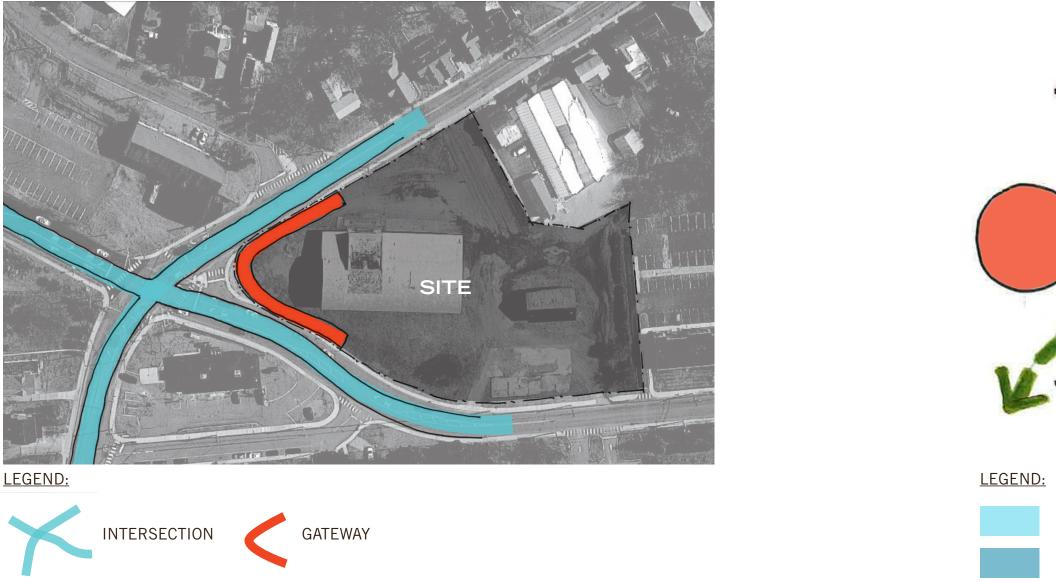








SITE ANALYSIS



A vibrant community gateway that connects people to each other, celebrates the history of the site, and extends Flemington's downtown!



DIAGRAMS STUDIO 1200 ARCHITECTURE + DESIGN

PT	







PROPOSED COUNTS:

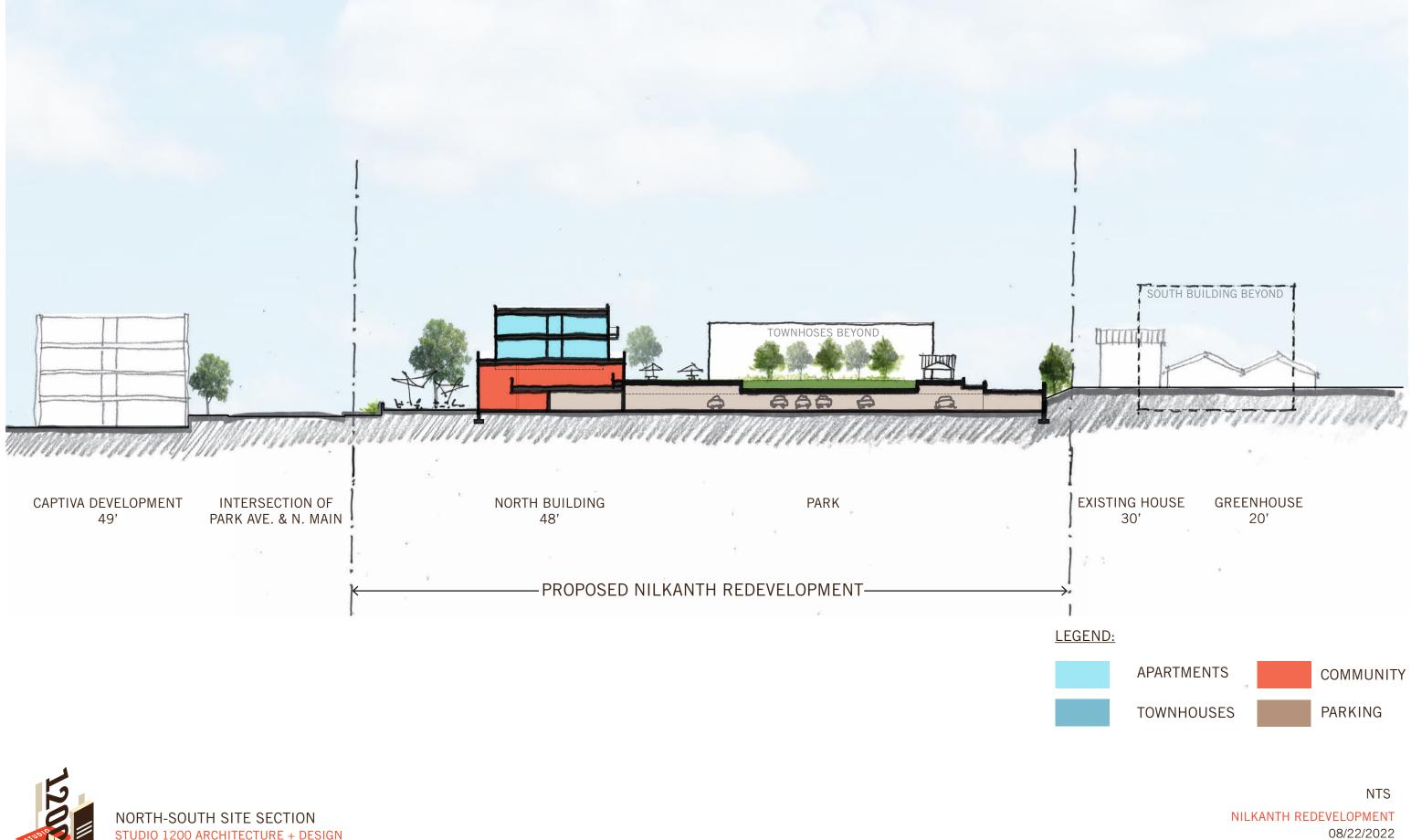
- 11 TOWNHOUSES
- 100 APARTMENT UNITS TOTAL IN NORTH AND SOUTH BUILDINGS
- 200 TOTAL PARKING SPACES





LEGEND:







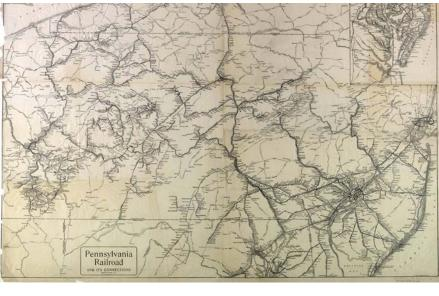
STUDIO 1200 ARCHITECTURE + DESIGN

PROPOSED BUILDING HEIGHTS ARE FROM ADJACENT GRADE

8











PARK AVENUE ELEVATION STUDIO 1200 ARCHITECTURE + DESIGN

2



NTS NILKANTH REDEVELOPMENT 08/22/2022

4





GATEWAY VIEW STUDIO 1200 ARCHITECTURE + DESIGN





N. MAIN ST. TOWNHOUSES ELEVATION STUDIO 1200 ARCHITECTURE + DESIGN





TOWNHOUSES VIEW STUDIO 1200 ARCHITECTURE + DESIGN

PROJECT INFORMATION

- Public Park / Playground accessible from North Main Street and Park Ave.
- 100 Apartment Units
- 11 Townhouses
- 4,000 sf of ground floor retail space with outdoor terrace
- 5,600 sf of building amenity/community space with access to the park
- 200 total parking spaces

BENEFITS TO THE COMMUNITY

- Turn a defunct property into a vibrant part of downtown
- Create a gateway project to welcome people to Flemington
- Provide public open space with a playground
- Provide community space adjacent to the park
- Provide rental townhouses, a new residential type for Flemington



